

Graduate Employment

2009 - 2010



Overview

284 of the 351, 2009-2010 graduates' completed the Graduate Information survey at graduation and 3,6 and 11 months after graduation; a response rate of 81%. The Graduation Information survey gathers information regarding employment and post-graduation plans for students. Below is information on respondents' employment status, job sector, and salary.

Of the 284 graduate who responded, 236 (83%) were employed, 35 (12%) pursued further education, and 6 (2%) seeking work.

Placement Statistics for 2009-2010Graduates by Department

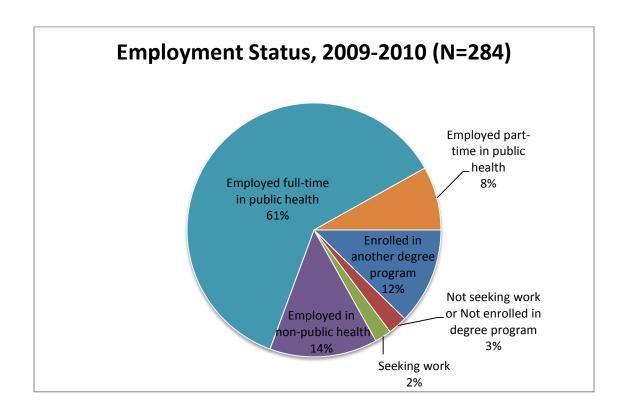
Major	Total number of Graduates	Grad Info Survey Respondents	Response Rate	Number Employed	Employment Rate
BIOS	2	2	100%	1	50%
BSHE	76	66	87%	54	82%
CMPH	30	20	67%	19	95%
EOH	28	21	75%	18	86%
EPI	70	60	86%	49	82%
GH	77	65	84%	52	80%
HPM	68	50	74%	43	86%
Total	351	284	81%	236	83%

Post-Graduation Employment Status

Of the 351 2009-2010 graduates, 284 indicated their post-graduation employment status through the completion of the Graduate Info survey. This information has been analyzed on a department basis for comparison purposes.

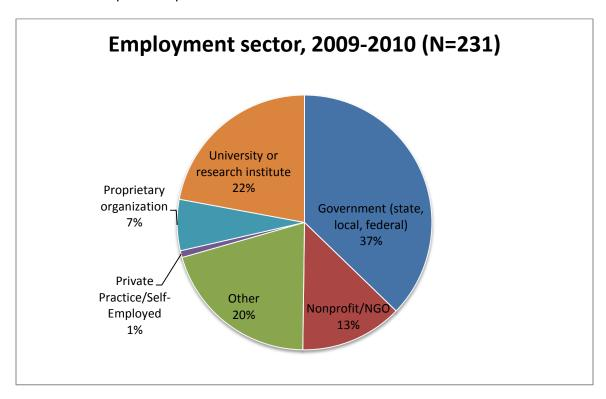
Employment Status by Department, 2009-2010

Department	Emp	loyed	Seekir	ig work		nuing ation		eeking ducation	Total
BIOS	1	50%	0	0%	1	50%	0	0%	2
BSHE	54	82%	1	2%	9	14%	2	3%	66
СМРН	19	95%	1	5%	0	0%	0	0%	20
EOH	18	86%	1	5%	2	10%	0	0%	21
EPI	49	82%	0	0%	10	17%	1	2%	60
GH	52	80%	1	2%	9	14%	3	5%	65
HPM	43	86%	2	4%	4	8%	1	2%	50
Total	236	83%	6	2%	35	12%	7	2%	284



Post-Graduation Employment Sector

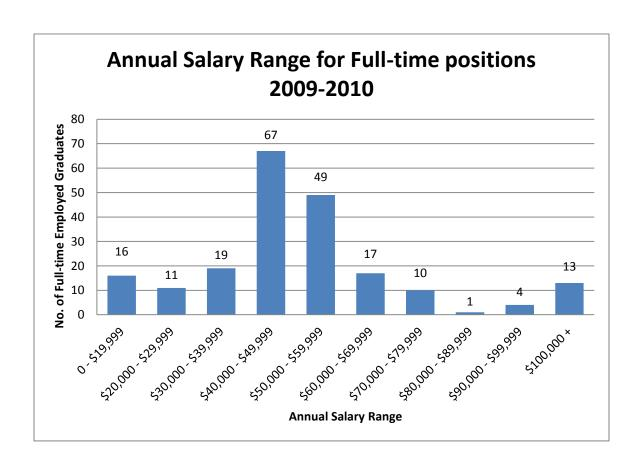
Of the 236 graduates who indicated that they were employed, 231 provided information regarding their job sector for full-time and part-time positions.



Median Salary of Full-time Employed Graduates

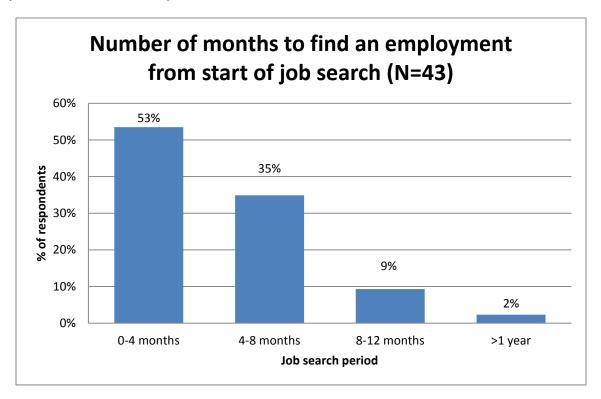
Of the employed MPH or MSPH graduates, 230 provided information regarding their expected annual salary. The figure below represents the average starting annual salary range for full time positions only. Department of Biostatistics is excluded due to inadequate data.

		Number of Fulltime	
Department	Graduates	Employed Graduates	Median Salary
BSHE	76	47	\$40,000 - \$49,999
СМРН	30	16	\$80,000 - \$89,999
ЕОН	28	15	\$40,000 - \$49,999
EPI	70	45	\$40,000 - \$49,999
GH	77	45	\$40,000 - \$49,999
HPM	68	38	\$40,000 - \$49,999
Total	349	206	\$40,000 - \$49,999



Job Search Period

Of the 284 MPH or MSPH graduates who completed the survey, 43 employed, provided information regarding the time taken to find employment from start of job search. Of those, 53% graduates found employment within 4 months of job search.



Average number of resumes sent during Job search

About 65% of employed graduates sent around 40 resumes during job search period

